



Manual

**ZETRIX® Electric actuator** 

**ZETRIX® Pneumatic actuator** 





## Triple offset - for challenging applications!

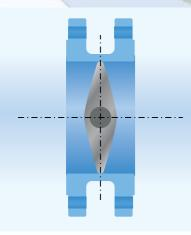
(2)

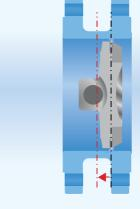
### What is "triple offset"?

The rotating shaft of the disc is offset from the centre line of the disc seat and body seal (first offset) and the pipe's centre line (second offset). With triple offset process valves, the seat's axis of rotation is also asymmetrically apposed to the pipe axis (third offset).

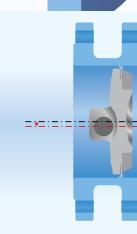
#### Benefits for you

- Frictionless swivel movement
- Permanently leak-proof due to the metal seal principle
- Versatile applications with regard to media and temperature



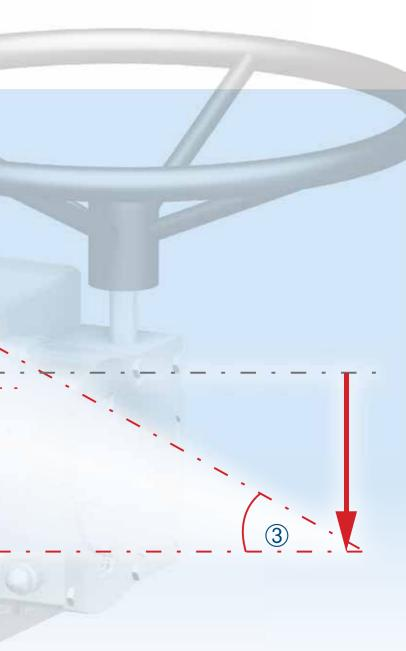


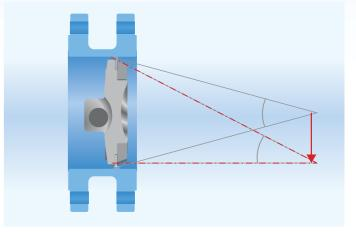
Centric disc design – The pivot point is centrally disposed to both the seat and the pipe. 0 First offset – The rotating shaft of the disc is offset from the centre line of the disc seat and body seal.



Second offset –
 The pivot point is also displaced from the pipe's centre line.



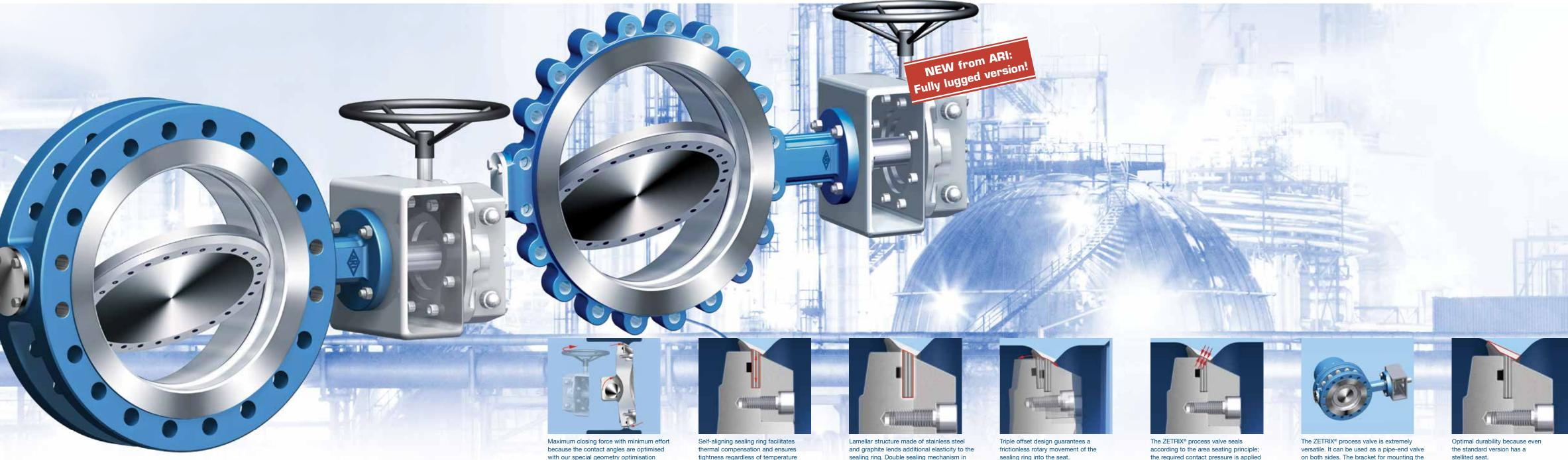




③ Third offset – The seat's axis of rotation is also asymmetrically apposed to the pipe axis. The outcome: the ARI process valve!

# ZETRIX®

## Absolutely tight. Versatile. Durable. Safe.



#### Reliably tight - even in harsh industrial environments ...

- Due to the triple offset disc design (maximum closing force with minimum effort)
- Due to the "smart" sealing ring (uniform closing force, the ring is self-aligning and free-floating on the sealing surface)
- Due to a wide range of additional safety options
- Due to the stellited seat (Stellite No. 21)
- Due to the metal seal principle

#### with our special geometry optimisation software

tightness regardless of temperature variations

#### Design

- Body acc. to EN 12516, ASME B16.34 and API 609
- Tight metal shut-off
- Triple offset sealing geometry
- Flexible, self-aligning, lamellar metal sealing ring (floating)
- Optimised characteristic permits shut-off and control function



sealing ring. Double sealing mechanism in the form of a special, spiral-wound gasket made from a heat-resistant elastic material.

- Extended bonnet suitable for pipe insulation from -60°C to +400°C
- Easy to automate due to the actuator interface incl. position indicator acc. to ISO 5211

sealing ring into the seat.

#### Safetv

• Tightness conforming to leakage rate A in accordance with EN 12266, API 598 and API 6D (bidirectional)

via the actuator, which can be switched

off as a function of the torque.

- Bearing protectors
- Blow-out protected stem
- Retaining ring and thrust bearing bolts locked
- Pressure-temperature profile acc. to EN 1092, ASME B16.34
- Approvals: Firesafe, TA-Luft / ISO 15848-1, SIL, ATEX

on both sides. The bracket for mounting the actuator is defined according to ISO 5211. The extended bonnet allows insulation thicknesses in line with industrial standards.

#### Durability

- Long and maintenance free service life due to the stellited seat
- Rotary movement without wear or friction (seat and sealing ring) due to the optimised contact angles
- Hardened stainless steel bearings

stellited seat.



6

NEW from ARI: Fully lugged version!

## Absolutely tight. Versatile. Durable. Safe.

#### Performance features at a glance:

- Design
  EN 12516, ASME B16.34, API 609
- Flange connection\*: EN 1092, ASME 16.5, ASME 16.47
- Nominal diameter \* DN 80-1200 / 3" to 48" DN 80-600, 3" to 24"
- Nominal pressure \* PN 10-40, Class 150, Class 300
- Face to face \*
  Double flange: DIN EN 558-1 Series 13, ISO 5752, API 609
- Fully lugged: DIN EN 558-1 Series16, ISO 5752
- Material \* Cast carbon steel (1.0619 +N; SA216WCB) Cast stainless steel (1.4408; SA351CF8M)
- Temperature \*: -60°C to +427°C
- Flow media: Liquids, gases, vapours
- Actuators

Manual gearbox, pneumatic, electric, hydraulic drives

- Approvals
  - Firesafe, TA-Luft / ISO 15848-1, SIL, ATEX
  - Typical applications


Oil and gas processing, refineries, petrochemicals, chemicals, power plants, district heating, solar thermal power stations, pulp and paper, steelworks, sugar processing, industrial and plant manufacturing — reference list on request.

\* Other designs on request

#### **Options:**


- Flushing port for the shaft bearings and buffer port for protecting the stuffing box
- Flushing port for the bottom flange
- Welded bottom flange
- Double packing with drainage line (e.g. for thermal oil services)
- Test port
- "Clean air" bushing acc. to TA-Luft / ISO 15848
- Solid sealing ring for special applications
- Heating jacket
- Blow-out protection acc. to API 609

## Modern development methods, tested in our own experimental lab



#### Finite element analysis

The finite element analysis (FEA) is a numerical calculation technique that was used to simulate the stresses and their distribution occurring in the ZETRIX<sup>®</sup> process valve. The aim was to achieve the required strength at pressure load levels in combination with an optimal weight and a flow friendly shape.



#### State-of-the-art flow simulations

The twofold objective of uniform flow and high flow capacity was realised with the aid of special flow software. The software simulations enable the flow velocity, flow direction and pressure distribution to be visualised. Due to the optimised ZETRIX<sup>®</sup> geometry, turbulences and pressure loss are reduced to a minimum.



#### Rigorous tests (here: firesafe)

"Firesafe" is a basic stipulation in many of the environments where the ZETRIX<sup>®</sup> process valve is used. As a triple offset process valve with a tight metal seal, ZETRIX<sup>®</sup> meets all requirements before, during and after the fire. The test was performed according to ISO 10497 / API 607 6th edition.

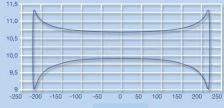
1,20	
1,00	
0,80	Approach flo on disc side
0,60	
0,40	
0,20	
0,00	0* 45

#### Characteristic measurements The flow values at different opening angles were measured in an accredited testing laboratory. The resulting curves were used to determine the control characteristic of the ZETRIX® process valve.





#### Peripheral angle at rear edge of seal



#### **Contact angle calculation**

The peripheral closing angle was optimised to ensure that the valve opens and closes without sticking and without friction. Our sizing software allows the contact angle at the perimeter of the ZETRIX® process valve to be visualised.

## **High-precision manufacturing**

#### Modern technologies

are the key to optimal safety and reliability. Our products are manufactured at three different locations – all of them in Germany – promptly and according to rigorous quality criteria.

High performance machining centres, automated assembly cells, programmable assembly robots and a highly qualified team of staff are vital prerequisites of top-quality product solutions specially tailored to your individual requirements.

The benefit for you: Optimal reliability and efficiency.




The valve bodies are manufactured on fully automated, CNC controlled machining centres. Our CNC programs are written on the basis of CAD data and transferred to the control online. The workpieces are clamped in specially designed fixtures that guarantee maximum machining stability and short set-up times.



The sealing surface is coated with stellite by a fully automatic welding robot with an integrated measuring system. All CNC programs are developed by our expert in-house programmers. Synchronising the eight axes of the welding system represents a particular challenge.



The three-dimensional measuring system allows the process valves to be compared with 3D data, which is subsequently evaluated and saved on a PC. The measurements are carried out directly in the machine to ensure reliable production processes.



Every ZETRIX<sup>®</sup> process valve is leak-tested according to DIN EN 12266. The test pressures and times are stored on our computer aided test bench. Special tests can also be performed at the customer's request.

# For control – isolation – safety – steam trapping – application technology.

Branch officesAgents

#### Technology is our life

Highly qualified ARI engineers develop products for tomorrow's world using the very latest techniques. Our suppliers are selected according to the strictest possible criteria, to ensure that only premium quality materials are used. Our state-of-the-art production technologies leave no room for mistakes.

Thanks to our dense sales network, expert advice is available from a sales partner close to you in more than 60 countries worldwide as well as from ARI branches in Austria, Denmark, the UK, France, Spain, Italy, Russia, the USA, India, China, Malaysia, Singapore and Dubai.

Are you a professional user of high-quality, heavy-duty valves? Would you like to reap the benefits of a strong partner? Our mission is to help you maximise your profit.

#### **Tailor-made solutions**

20,000 products in more than 200,000 variants mean almost unlimited possibilities depending on your application, with solutions specially tailored to your individual requirements.

Control valves, pressure reducing valves, pressure regulators, temperature controllers without auxiliary power, butterfly valves, globe valves, safety valves, steam traps, measuring technologies and accessories such as pressure reducing stations, heat exchangers, condensate return systems and condensate pumps – your key to maximum flexibility and efficiency.



#### Quality that pays off

Our continuous quality monitoring throughout all phases of the production process is documented in some twenty system approvals from acceptance bodies and classification societies like Det Norske Veritas, Lloyd's Register Quality Assurance, German Lloyd, SELO (China), CCS (China), the Korean Register, the Russian Maritime Register of Shipping, TR CU (EAC), Rostechnadzor (Russia) and many more.

#### Quality made by ARI – your key to reliability, durability and guaranteed safety.

## **ARI** product diversity





STEVI® Vario (Series 448/449)



STEVI® Pro (Series 422/462, 470/471, 472)



Control without auxiliary power PREDU® / PREDEX® / PRESO® / TEMPTROL®

#### Isolation

(Series 423/463, 425/426,

440/441, 450/451)



Process valve ZETRIX®

Control valve STEVI® Smart

## ð

Butterfly valve ZIVA®



Bellows sealed valve FABA® Plus, FABA® Supra I/C



Stop valves with gland seal STOBU®





Safety valves (DIN) SAFE



Safety valves



Safety valves (API 526) ARI-REYCO™



Safety valves (ANSI) ARI-REYCO™ RL-series

# Edition 02/2017 - Data subject to alteration

**Steam trapping** 



Steam traps CONA® (mechanical ball float / thermostatic bimetallic and membrane / thermodynamic), monitoring systems CONA® Control



Manifolds CODI<sup>®</sup> for collecting and diverting purpose



Steam trap with multi-valving technology CONA® "All-in-One" (incl. stop valve, inside strainer, back-flow protection, drain valve)



Mechanical pump systems CONLIFT®, CONA® P



Profit from diversity made by ARI. Please don't hesitate to ask for more information!

www.ari-armaturen.com